Engineering Specification

Job Name	Contractor
Job Location	Approval
Engineer	Contractor's P.O. No.
Approval	Representative

WSC-300-LR

Ligature Resistant WaterLine Shower Channel with Optional Surface Membrane Clamp and Weepholes

Specification

Watts WSC-300-LR AISI Type 304 stainless steel 2-3/8 inch wide x (specify) long ligature resistant waterline shower channel with optional surface membrane clamp and weep holes for rubberized sheet or liquid flooring, ligature resistant drain body and grate (standard), and bottom outlet.

Call customer service if you need assistance with technical details.

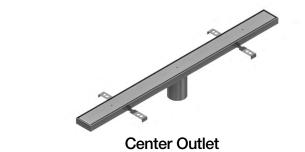
Dimensional Chart

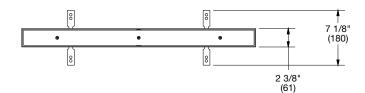
Model No.	Pipe Size	Top Size	
WSC-312-LR	2"	12" SS LR Shower Channel	
WSC-324-LR	2"	24" SS LR Shower Channel	
WSC-330-LR	2"	30" SS LR Shower Channel	
WSC-336-LR	2"	36" SS LR Shower Channel	
WSC-342-LR	2"	42" SS LR Shower Channel	
WSC-348-LR	2"	48" SS LR Shower Channel	
WSC-360-LR	2"	60" SS LR Shower Channel	

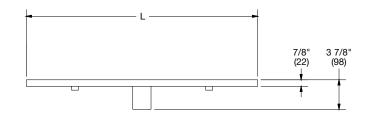
Options		
Suffix	Description	
-FC	Membrane Clamp	
-E0	End Outlet	

NOTICE

The information contained herein is not intended to replace the full product installation and safety information available or the experience of a trained product installer. You are required to thoroughly read all installation instructions and product safety information before beginning the installation of this product.









End Outlet with Membrane Clamp

Watts product specifications in U.S. customary units and metric are approximate and are provided for reference only. For precise measurements, please contact Watts Technical Service. Watts reserves the right to change or modify product design, construction, specifications, or materials without prior notice and without incurring any obligation to make such changes and modifications on Watts products previously or subsequently sold.

USA: T: (800) 338-2581 • Watts.com **Canada:** T: (888) 208-8927 • Watts.ca

Latin America: T: (52) 55-4122-0138 • Watts.com

ES-WD-WSC-300-LR 2437

